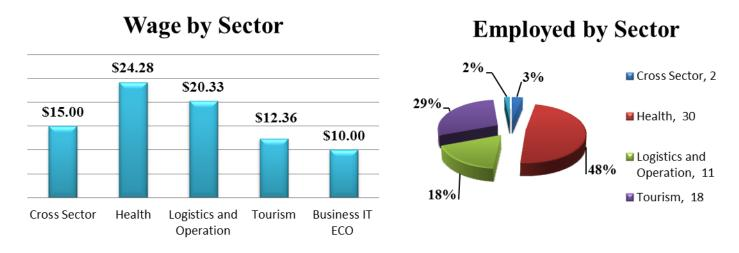


Nevada Partners Workforce Investment Act Programs

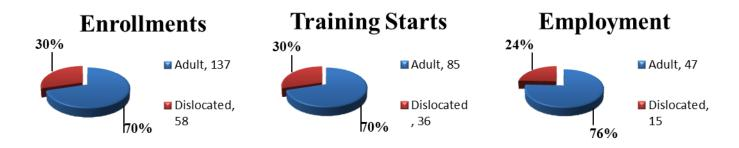
Program Year 2013-2014 (October)

WORKFORCE DEVELOPMENT

Nevada Partners is making strides! To date, Nevada Partners' Workforce Development Division has provided services to **193** residents, which include **113** enrollments from the One Stop office of the **500** residents projected to receive services this program year! The special populations we train include **23%** of TANF recipients, and formerly incarcerated individuals among others. Our return on investment has been over **\$2,525,036.80** in earned wages into the Southern Nevada economy.



This effort includes providing training services to 121 job seekers, 81 out of these from the One Stop office and approximately \$26,273 in supportive services like transportation assistance, work cards and tools. The result is a powerful start of return on investment for the community. To date, Nevada Partners has helped 62 residents gain employment, with an average hourly wage of \$19.58.



SUCCESS STORY

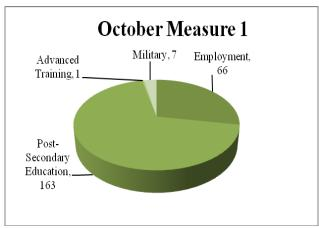
Ms. Perez was employed as a regional administrator for a local insurance company with a wage of \$13.00 per hour. Ms. Perez came to Nevada Partners, Inc. seeking supportive services for the fees associated with obtaining her license to become a Social Worker. Ms. Perez passed the Association of Social Worker Board examination and was licensed on May 5, 2013. Upon obtaining her Social Worker License, Ms. Perez was able to apply for employment as a Licensed Social Worker and was hired full-time in the Health Care industry as a Health Care Coordinator earning \$19.21 per hour and medical benefits. Workforce Investment Act services are changing lives!

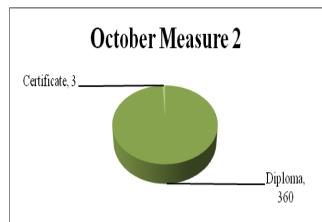
Nevada Partners Workforce Investment Act Youth Programs

Graduate Advocate Initiative

Nevada Partners administers the Graduate Advocate Initiative and is in full gear, reaching out to students and staff at Canyon Springs, Cheyenne, Desert Pines, Mojave, Rancho, Valley and Western high schools to obtain enrollments for the 2013/2014 program year. Each GAC is utilizing enrollment counselors and senior counselors as well as the in-house social workers to assist in identifying youth who are credit and proficiency deficient. NPI is hosting enrollment nights twice a week for 3-weeks in the month of October. GACs are recruiting youth and their parents to come and gain information about the youth program, learn the benefits of being participants and meet the youth staff. Additionally, GACs are attending internal functions such as assemblies, rally periods, lunch periods, and requesting appointments through the school counselors. Nevada Partners is looking forward to another successful school year.

Graduate Advocate Initiative Performance Measures





SUCCESS STORY

Mr. Jenkins came to Nevada Partners in September of 2011 seeking assistance with attaining his high school diploma or GED. Mr. Jenkins began by taking the GED pre-test and scored high enough to take the GED test. Mr. Jenkins took the GED in March of 2012 and passed all subjects except the writing. He was discouraged that he did not pass and did not return to retake his writing exam. After multiple attempts to reengage the participant by his case manager, Mr. Jenkins finally returned and took the writing exam in March 2013. Mr. Jenkins received his GED on March 12, 2013. After receiving his GED certificate, he requested training as a Bus Person. Mr. Jenkins registered for the training at the Culinary Arts of Las Vegas, and completed his training on June 28, 2013. Mr. Jenkins has met some of the goals he set for himself and is now determined to obtain full-time employment. Workforce Investment Act youth services are changing lives!

Graduate Advocate Initiative

Nevada Partners administers the Graduate Advocate Initiative. To date, over **75.6%** of Graduate Advocate Initiative participants have successfully graduated; exceeding last year's average graduation rate of 50.8% for the seven Clark County School District schools reported below.

Graduate Advocate Initiative Graduation Rates Comparison

